FROM MATRIC INTO AND THROUGH UNIVERSITY Higher Education access and outcomes in South Africa

Hendrik van Broekhuizen, Servaas van der Berg, and Heleen Hofmeyr

Research Colloquium on Skills Planning How do we plan to meet South Africa's skills needs? 29 - 30 September 2016 Birchwood Conference Centre

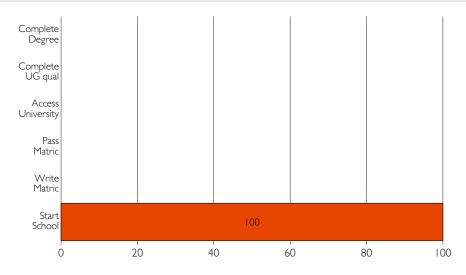




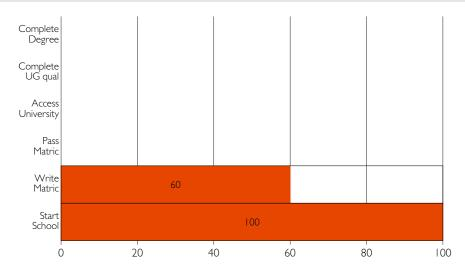
UNIVERSITEIT STELLENBOSCH UNIVERSITY Outputs, data, and research focus

- Working papers available: http://www.lmip.org.za/lmippublications and http://www.ekon.sun.ac.za/wpapers/
- Acknowledgements: DBE and DHET (Kirsten Barth) for the data linking, anonymisation, and provision
- Links 2008 2013 NSC and 2009 2014 HEMIS
- ► For the first time allows detailed, nationally representative quantitative analysis of
 - ► transitions from school to university (access),
 - ► how matric results, demographics, and school background influence university outcomes, and
 - ► how students progress through the public university system
- ► Focus mainly on the 2008 matric cohort

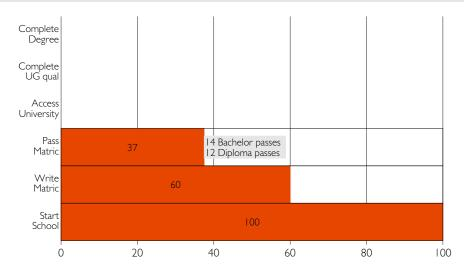
Key findings I - 3	



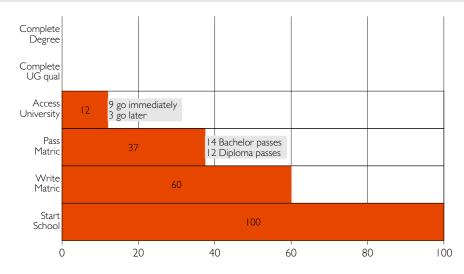
Key findings I - 3		



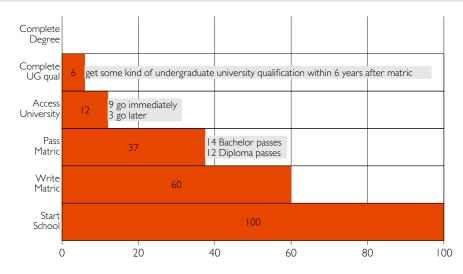
Key findings I - 3		



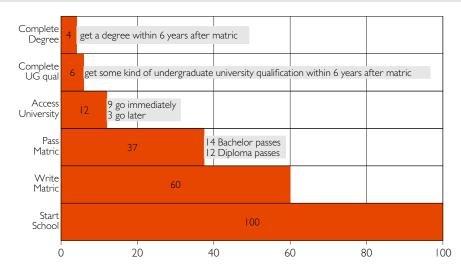
Key findings I - 3		



Key findings I - 3	



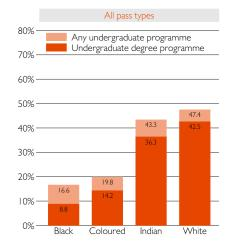
Key findings I - 3		



Key findings I - 3		

Inequalities across race groups

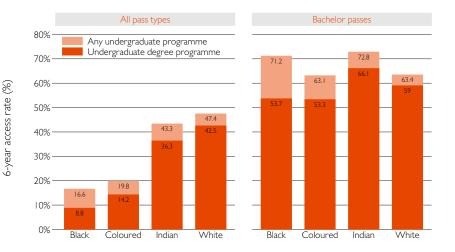
University access rates by race group - all candidates



Key findings I - 3		

Inequalities across race groups

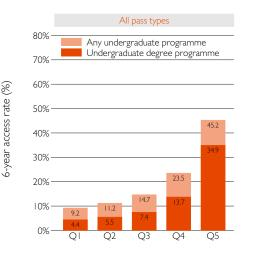
University access rates by race group - all candidates vs Bachelor pass candidates



Key findings I - 3	

Inequalities across school quintiles

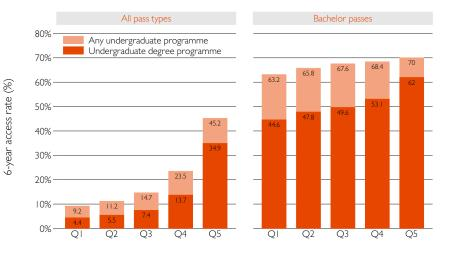
University access rates by school quintile - all candidates



Key findings I - 3	

Inequalities across school quintiles

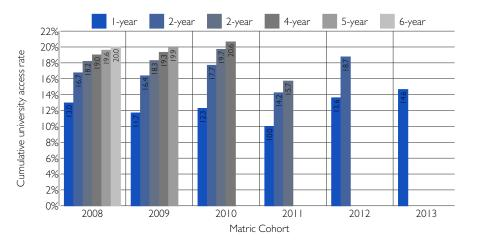
University access rates by school quintile - all candidates vs Bachelor pass candidates



	Key findings 4 - 8	
Delayed access		

Delayed university entry is significant and persistent

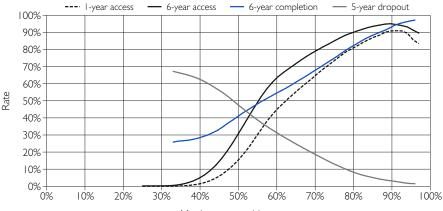
One to six year access rates for the 2008 to 2013 matric cohorts



	Key findings 4 - 8	
Matric performance		

Matric performance really matters for university outcomes

Matric average and university access, completion, and dropout

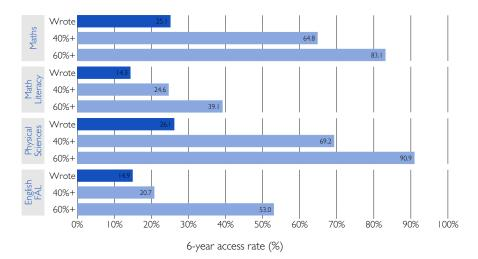


Matric average achievement

	Key findings 4 - 8	
Matric performance		

Gateway subjects really matter for university access

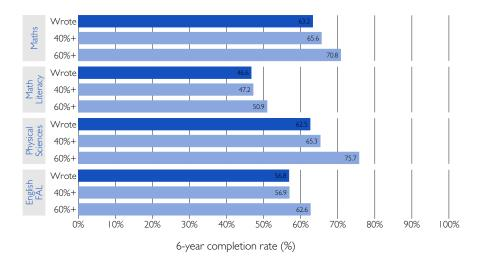
Gateway subject participation and performance vs university access



	Key findings 4 - 8	
Matric performance		

Gateway subjects also matter for programme completion

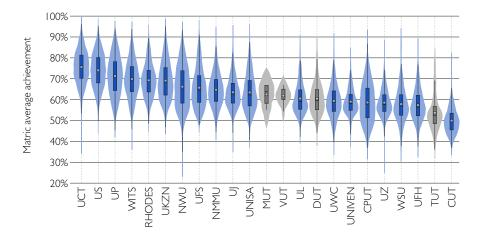
Gateway subject participation and performance vs university completion



	Key findings 4 - 8	

Huge differences in matric performance across universities

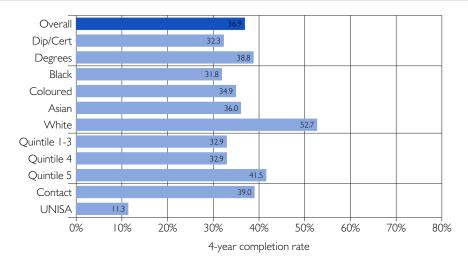
Matric average achievement distributions for the 2008 matric cohort, by university (2009 FTEN degrees)



		Key findings 4 - 8		
Delayed access	Matric performance		(S)low throughput	

Students take long to graduate - if at all

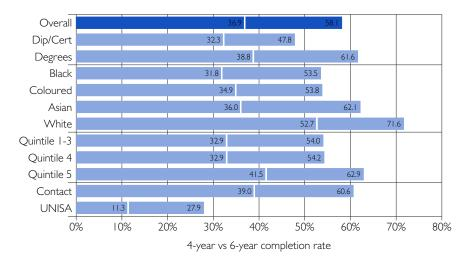
4 vs 6-year completion rates for the 2008 matric cohort



		Key findings 4 - 8		
Delayed access	Matric performance	Intake performance differences	(S)low throughput	Dropout

Students take long to graduate - if at all

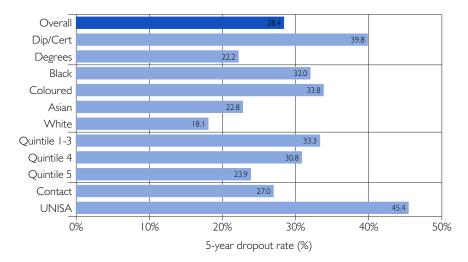
4 vs 6-year completion rates for the 2008 matric cohort



	Key findings 4 - 8	
		Dropout

University dropout is high, but not as high as often claimed

5-year dropout rates for the 2008 matric cohort



Conclusion: 8 Main insights

Important new or reaffirmed findings

- I. Very few matriculants obtain university qualifications. Even fewer obtain degrees.
- 2. Nearly 1/3 of Bachelor passers never go to university
- 3. Among *Bachelor passers*, university access is not skewed against black students, and is less skewed against students from poorer schools than commonly believed. Yet, large differences in access to undergraduate <u>degree</u> programmes remain evident
- 4. Many matrics who go to university only do so two or more years after finishing school
- 5. Matric performance overall and in 'gateway subjects' are good indicators of university access and, to a lesser extent, also of university success
- 6. There are extremely large differences in the matric performance levels of student intakes across universities
- 7. Many students take a long time to complete university qualifications
- 8. University dropout, though high, is not as high as is often reported